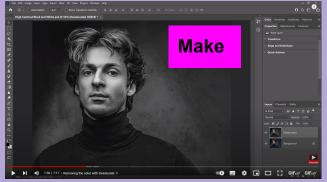


Super Curriculum Photography Year 9




Watch this short program looking at the work and style of Ansel Adams.


https://www.youtube.com/watch?v=Xw5_ qb71bXs



Using Photoshop or Photopea practice editing your colour photos into high contrast, black and white.

https://www.youtube.com/watch?v=xYZ-zaVL MN4





Visit the V&A Photography centre for free. Who is your favourite photographer in the room?

https://www.vam.ac.uk/collections/photogra phs

There's also The Photographers Gallery that shows some fantastic work, plus it has a gift shop and a cafe full of tasty treats.

Read

Black and White Photography Magazine which comes out monthly. Is there anything that you can use for inspiration or ideas to take your own Black and White photos?



Richard Avedon 7 Images That Changed Fashion Photography

Watch this video looking at the work of Richard Avedon. What key concepts can you learn about Portrait photography?

https://www.youtube.com/watch?v=kj5O0sRX SIQ



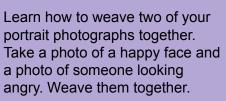
READ THIS
IF YOU WANT
TO TAKE GREAT
PHOTOGRAPHS.

Super Curriculum Photography Year 10


Visit

This is a great book to dip into - it gives a lot of technical tips and creative ideas.

Read



https://petapixel.com/2016/04/27/ multiple-exposures-made-literally -weaving-two-prints-together/



Visit the Whitechapel gallery. Find a piece of Art that you like (which is not photography) and try to recreate it using photography.

https://www.whitechapelgallery.org/



There is a mixture of free and paid photography exhibitions as well as a great shop!

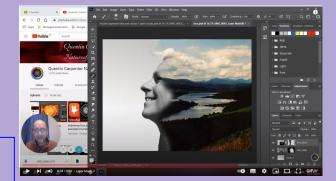
https://thephotographersgallery.org.uk/

Also look out for the Taylor Wessing portrait prize exhibition at The National Portrait Museum.

https://www.npg.org.uk/

Super Curriculum Photography Year 11

Make




To make your own, developed double exposure images in photoshop.

https://www.youtube.com/watch?v=RdXoe q2ThGY



Slinkachu at Magic City, Munich (installation and interview)



The best way to learn is by doing. Here you'll find assignments, ideas and stories and anecdotes from many of the world's most talented photographers.

och jag försöker hitta ett område som känns naturligt

Visit

Watch this short interview with Slinkachu. What things can you use in your own way of working?

https://www.youtube.com/watch?v=la0g3g6pswQ

EXPERIMENTAL PHOTOGRAPHY A HANDBOOK OF TECHNIQUES Thames a Hudson Read

Think you need a camera to be a photographer?
Think again. This books shows you how to take

pictures more like an Artist than

Scientist.

Super Curriculum Photography Year 12





Wolfgang Tillmans - 'What Art Does in Me is Beyond Words' | Artist Interview | TateShots

Watch Wolfgang Tillmans being interviewed. What things can you instil in your own work?

https://www.youtube.com/watch?v=aYIXGdo
TwWA

Try to make you own plant face in Photoshop!

Plant Face Portrait Effect Photoshop Tutorial

https://www.youtube.com/watc h?v=MlprsYjZcFU Visit the small gallery in London - Hamiltons.

https://www.hamiltonsg allery.com/



Super Curriculum Photography Year 13

Visit




Michael Hoppen Gallery - featuring a wide range of genres and styles from different photographers.

Susan Sontag On Photography



Answers the age old question What's the point in art? Find an opinion you disagree with, write a small reflective piece explaining why.



Read

Gets you to expand your thinking about the possibilities of what a photo can be. What's the difference between a successful photo and a photo you like? Whats the function of a picture?

Make



Double Exposure, 9 Creative Portrait Techniques in Photoshop, For Beginners to intermedia

Have a look at these different double exposure techniques to do in photoshop.

https://www.youtube.com/wat ch?v=wX4yrkSd_gg